

Broker Price Opinion

Anticipated Sale Price		\$260,300 \$265,500		260,800	\$63,7	00		
Market Time 9	•	As-Is Price Estima	· ·	ed Price Estima		-		
Data Source - ID		MLS - 40777102	MLS - 40761225	MLS - 407587			- 40787324	MLS - 40787335
School District	Peres Elementary School MLS - 40782902	Peres Elementary School	Peres Elementary School	Peres Elemen School	Schoo	1 5	School	Peres Elementary School
Subdivision	Central Richmond	Richmond	Richmond	Richmond			chmond	Richmond
HOA Fees	0/mo	0/yr	0/yr	0/yr	0/yr		0/yr	0/yr
Other Features	None	None	None	None	None		None	None
Garage	1 Attached	2 Detached	1 Attached	2 Detached	d 2 Attach	ed	None	1 Attached
Fireplace	No	No	No	Yes	No		No	No
Porch/Patio/Deck	Yes / Yes / No	No / No / No	No / Yes / No	Yes / Yes / I	No No / No /	No Yes	/ No / No	Yes / Yes / No
View	Residential	Residential	Residential	Residentia		tial Re	sidential	Residential
Pool/Spa	None	No / No	No / No	No / No	No / No	o N	lo / No	No / No
Condition	C5	C5	C4	C4	C5		C5	C4
# of Units	1	1	1	1	1		1	1
Style / Quality	2-Story Conv / Q5	Bungalow/Cottage / Q5	2-Story Conv / Q4	Bungalow/Cott Q4	age / Bungalow/Co Q5	ottage / Bungal	ow/Cottage / 2 Q5	2-Story Conv / Q4
Property Type	SF Detach	SF Detach	SF Detach	SF Detach	n SF Deta	ch SF	Detach	SF Detach
Lot Size	0.07ac	0.1ac	0.05ac	0.11ac	0.13ad	c C).11ac	0.07ac
Bsmnt SF/% Finished								465 / 0
Year Built	1924	1989	1990	1924	1982		1943	1921
#Rooms/Bed/Bath 1	6/2/2	6/3/2	5/3/1.5	6/2/1	6/3/	2 5	/3/1	6/2/1
Living Area	1080	1152	952	1063	1056		871	929
Finance Incentives	0	0	0	0	0		0	0
Sales Type		REO	Fair Market	Fair Marke	et Fair Mar	ket	REO	Fair Market
DOM/CDOM	50 / 50	83 / 83	43 / 43	150 / 150	102 / 10)2 1	6 / 16	16 / 16
Current/Final List	\$264,900	\$59,000	\$289,000	\$259,000			262,000	\$329,000
Initial List Date	5/25/2017	4/14/2017	10/18/2016	9/27/2016	. ,		28/2017	6/28/2017
Initial List Price	\$272,900	\$59,000	\$289,000	\$259,000			262,000	\$329,000
Price Per Sq.ft.	\$241.02	\$191.66	\$325.63	\$235.18	\$233.9	0 \$	300.80	\$354.14
Sale Date		7/6/2017	11/30/2016	2/24/2017	. ,	φ <u>2</u>	.02,000	ψ329,000
Proximity Sale/List Price		\$220,794	\$310,000	\$250,000			2 1villes 262,000	\$329,000
Drovimity	94801	94801 0.27 Miles	94801 0.29 Miles	94801 0.34 Miles	94801	94801		4801 0.51 Miles
Address	324 3rd Street Richmond, CA	576 5th St Richmond, CA	827 Bissell Ct Richmond, CA	712 Ripley Ave Richmond, CA	enue 1902 Bissell Richmond, C			135 Chanslor Av ichmond, CA
	Subject	Sold Comp 1	Sold Comp 2	Sold Comp	3 List Com	p 1 List	Comp 2	List Comp 3
Visual exterior insp	ection shows no sign	of needed repair ex	cept for					
Subject Property Co	omments / External Ir	nfluences						
Is the Subject Listin	g Currently Pending	? Yes Date of	Contract 7/07/2017	CDOM to Co	ontract 43		Sale Date:	
Yes El	NGEL & VOELKERS	4157222076	\$272,900	5/25/2017	\$264,900	50 / 50	Sale Price:	
Currently Listed Cu	Irrently List Broker	List Broker Contac	t # Initial List Price	Initial List Date	Current List Price	DOM / CDOM	12 Months?	No
Property Occupanc	y Status Vacant	Does the	Property Appear Se	ecure? Yes	Est. Monthly Rent	\$2,450	Sold in the la	st
2nd Loan / Clie	nt #:				Subject APN:	538-162-017-7	1	
Loan Num	nber: 000636				Inspection Date:	: 7/14/2017		
City, State,	Zip: Richmond, CA	94801			Deal Name:			
					Vendor ID: 4284630			

	- A	v2 1 7		F	Brooks	side or	A Map	error: g.co/stat	
							San Pabl	0	1
			F	N 2	orth mond	Market Ave			1 lez
1	A	2		-	S	an Pablo L	vtton Ca	sino O	
							.,		- Non
						3th St		San 29th St	1
				ROI			23rd St	TH & EAST	No Ne
		Calerto St	/	•	Macdo	3. 5	chmor	Barrett Av	
	580	A			c	hio Ave	S 23rd	S 370	80
					Carlo I		02	e de la companya de l	· · · · · · · · · · · · · · · · · · ·
	Google 🔣	W Cutting	; Blv	d			THE ROOM PROPERTY.	Map data ©20	17 Google
(Address	W Cutting City	Blv BR	BA	Lot Size	Sale/List Date	Year Built	Map data ©20 Sale/List Price)17 Google Distance
•					Lot Size	Sale/List Date	in essu		
•	Address	City	BR	BA		Sale/List Date 7/6/2017	Year Built		
• 1 2	Address 324 3rd Street 576 5th St 827 Bissell Ct	City Richmond Richmond Richmond	BR 2 3 3	BA 2	0.07ac 0.1ac 0.05ac	7/6/2017 11/30/2016	Year Built 1924 1989 1990	Sale/List Price \$220,794 \$310,000	0.27 Miles 0.29 Miles
• 1 2 3	Address 324 3rd Street 576 5th St 827 Bissell Ct 712 Ripley Avenue	City Richmond Richmond Richmond Richmond	BR 2 3 3 2 2	BA 2 2 1.5 1	0.07ac 0.1ac 0.05ac 0.11ac	7/6/2017 11/30/2016 2/24/2017	Year Built 1924 1989 1990 1924	Sale/List Price \$220,794 \$310,000 \$250,000	0.27 Miles 0.29 Miles 0.34 Miles
• 1 2 3 1	Address 324 3rd Street 576 5th St 827 Bissell Ct 712 Ripley Avenue 1902 Bissell	City Richmond Richmond Richmond Richmond	BR 2 3 3 2 2 3 2 3	BA 2 2 1.5 1 2	0.07ac 0.1ac 0.05ac 0.11ac 0.13ac	7/6/2017 11/30/2016 2/24/2017 4/3/2017	Year Built 1924 1989 1990 1924 1982	Sale/List Price \$220,794 \$310,000 \$250,000 \$247,000	Distance 0.27 Miles 0.29 Miles 0.34 Miles 0.84 Miles
• 1 2 3 1 2	Address 324 3rd Street 576 5th St 827 Bissell Ct 712 Ripley Avenue 1902 Bissell 1411 York Street	City Richmond Richmond Richmond Richmond Richmond	BR 2 3 3 2 3 2 3 3 3 3	BA 2 2 1.5 1 2 2 1	0.07ac 0.1ac 0.05ac 0.11ac 0.13ac 0.11ac	7/6/2017 11/30/2016 2/24/2017 4/3/2017 6/28/2017	Year Built 1924 1989 1990 1924 1982 1982 1943	Sale/List Price \$220,794 \$310,000 \$250,000 \$247,000 \$262,000	Distance
• 1 2 3 1 2 3	Address 324 3rd Street 576 5th St 827 Bissell Ct 712 Ripley Avenue 1902 Bissell 1411 York Street 1135 Chanslor Ave	City Richmond Richmond Richmond Richmond	BR 2 3 3 2 2 3 2 3	BA 2 2 1.5 1 2	0.07ac 0.1ac 0.05ac 0.11ac 0.13ac	7/6/2017 11/30/2016 2/24/2017 4/3/2017	Year Built 1924 1989 1990 1924 1982	Sale/List Price \$220,794 \$310,000 \$250,000 \$247,000	Distance 0.27 Miles 0.29 Miles 0.34 Miles 0.84 Miles
• 1 2 3 1 2 3	Address 324 3rd Street 576 5th St 827 Bissell Ct 712 Ripley Avenue 1902 Bissell 1411 York Street 1135 Chanslor Ave ighborhood Data:	City Richmond Richmond Richmond Richmond Richmond Richmond	BR 2 3 3 2 2 3 3 3 3 2 2	BA 2 2 1.5 1 2 1 1	0.07ac 0.1ac 0.05ac 0.11ac 0.13ac 0.11ac 0.07ac	7/6/2017 11/30/2016 2/24/2017 4/3/2017 6/28/2017 6/28/2017	Year Built 1924 1989 1990 1924 1982 1943 1921	Sale/List Price \$220,794 \$310,000 \$250,000 \$247,000 \$262,000 \$329,000	Distance
• 1 2 3 1 2 3	Address 324 3rd Street 576 5th St 827 Bissell Ct 712 Ripley Avenue 1902 Bissell 1411 York Street 1135 Chanslor Ave sighborhood Data: Location Type: Suburban	City Richmond Richmond Richmond Richmond Richmond Richmond	BR 2 3 3 2 2 3 3 2 2 3 3 2 2	BA 2 2 1.5 1 2 1 1 1 1 1	0.07ac 0.1ac 0.05ac 0.11ac 0.13ac 0.11ac 0.07ac Appreciating	7/6/2017 11/30/2016 2/24/2017 4/3/2017 6/28/2017 6/28/2017 Economic Trend:	Year Built 1924 1989 1990 1924 1982 1943 1921 Improving	Sale/List Price \$220,794 \$310,000 \$250,000 \$247,000 \$262,000 \$329,000 Neighborhood Trend:	Distance 0.27 Miles 0.29 Miles 0.34 Miles 0.84 Miles 1.2 Miles 0.51 Miles
• 1 2 3 1 2 3	Address 324 3rd Street 576 5th St 827 Bissell Ct 712 Ripley Avenue 1902 Bissell 1411 York Street 1135 Chanslor Ave ighborhood Data:	City Richmond Richmond Richmond Richmond Richmond Richmond	BR 2 3 3 2 2 3 3 2 2 3 3 2 2	BA 2 2 1.5 1 2 1 1 1 1 1	0.07ac 0.1ac 0.05ac 0.11ac 0.13ac 0.11ac 0.07ac	7/6/2017 11/30/2016 2/24/2017 4/3/2017 6/28/2017 6/28/2017 Economic Trend: REO Driven?	Year Built 1924 1989 1990 1924 1982 1943 1921 Improving Yes	Sale/List Price \$220,794 \$310,000 \$250,000 \$247,000 \$262,000 \$329,000 Neighborhood Trend: Avg Age of Home:	Distance 0.27 Miles 0.29 Miles 0.34 Miles 0.84 Miles 1.2 Miles 0.51 Miles Improving 59
• 1 2 3 1 2 3	Address 324 3rd Street 576 5th St 827 Bissell Ct 712 Ripley Avenue 1902 Bissell 1411 York Street 1135 Chanslor Ave ighborhood Data: Location Type: Suburban Housing Supply: Stable	City Richmond Richmond Richmond Richmond Richmond Richmond	BR 2 3 2 3 2 3 2 3 2 3 2 3 2 3 2 3 2	BA 2 1.5 1 2 1.5 1 2 allism:	0.07ac 0.1ac 0.05ac 0.11ac 0.13ac 0.11ac 0.07ac Appreciating Low Risk	7/6/2017 11/30/2016 2/24/2017 4/3/2017 6/28/2017 6/28/2017 Economic Trend: REO Driven?	Year Built 1924 1989 1990 1924 1982 1943 1921 Improving Yes	Sale/List Price \$220,794 \$310,000 \$250,000 \$247,000 \$262,000 \$329,000 Neighborhood Trend:	Distance 0.27 Miles 0.29 Miles 0.34 Miles 0.84 Miles 1.2 Miles 0.51 Miles Improving 59
• 1 2 3 1 2 3	Address 324 3rd Street 576 5th St 827 Bissell Ct 712 Ripley Avenue 1902 Bissell 1411 York Street 1135 Chanslor Ave ighborhood Data: Location Type: Suburban Housing Supply: Stable	City Richmond Richmond Richmond Richmond Richmond Richmond Ma	BR 2 3 2 3 2 3 2 3 2 3 2 3 2 3 2 3 2	BA 2 1.5 1 2 1.5 1 alism: Average	0.07ac 0.1ac 0.05ac 0.11ac 0.13ac 0.11ac 0.07ac Appreciating Low Risk	7/6/2017 11/30/2016 2/24/2017 4/3/2017 6/28/2017 6/28/2017 Economic Trend: REO Driven? Av	Year Built 1924 1989 1990 1924 1982 1943 1921 Improving Yes	Sale/List Price \$220,794 \$310,000 \$250,000 \$247,000 \$262,000 \$329,000 Neighborhood Trend: Avg Age of Home: of Comparable Listings:	Distance 0.27 Miles 0.29 Miles 0.34 Miles 0.84 Miles 1.2 Miles 0.51 Miles Improving 59
• 1 2 3 1 2 3	Address 324 3rd Street 576 5th St 827 Bissell Ct 712 Ripley Avenue 1902 Bissell 1411 York Street 1135 Chanslor Ave ighborhood Data: Location Type: Suburban Housing Supply: Stable Neighborhood Price Range: \$200,000	City Richmond Richmond Richmond Richmond Richmond Richmond Crime/ od Pride of Owner	BR 2 3 3 2 3 3 2 3 3 2 2 xrket T Vanda	BA 2 1.5 1 2 1 1 1 xrend: <i>p</i> Alism: <i>p</i> Average Med	0.07ac 0.1ac 0.05ac 0.11ac 0.13ac 0.11ac 0.07ac Appreciating Low Risk	7/6/2017 11/30/2016 2/24/2017 4/3/2017 6/28/2017 6/28/2017 Economic Trend: REO Driven? Av	Year Built 1924 1989 1990 1924 1982 1943 1921 Improving Yes g Marketing Time minate Value: \$2	Sale/List Price \$220,794 \$310,000 \$250,000 \$247,000 \$262,000 \$329,000 Neighborhood Trend: Avg Age of Home: of Comparable Listings:	Distance 0.27 Miles 0.29 Miles 0.34 Miles 0.84 Miles 1.2 Miles 0.51 Miles 1.51 Miles 0.51 Miles Under 3 Mos. DOM: 92
• 1 2 3 1 2 3 8 Ne	Address 324 3rd Street 576 5th St 827 Bissell Ct 712 Ripley Avenue 1902 Bissell 1411 York Street 1135 Chanslor Ave ighborhood Data: Location Type: Suburban Housing Supply: Stable Neighborhood Price Range: \$200,000	City Richmond Richmond Richmond Richmond Richmond Richmond Richmond Crime/ od Pride of Owner to \$350,000 Number of units f	BR 2 3 3 2 3 3 2 3 3 2 3 3 2 2 x x ket T Vanda r ship:	BA 2 1.5 1 2 1.5 1 2 1 2 1 2 1 2 1 2 1 2 1 3 4 1 4	0.07ac 0.1ac 0.05ac 0.11ac 0.13ac 0.11ac 0.07ac Appreciating Low Risk ge lian Price: \$275	7/6/2017 11/30/2016 2/24/2017 4/3/2017 6/28/2017 6/28/2017 Economic Trend: REO Driven? Av	Year Built 1924 1989 1990 1924 1982 1943 1921 Improving Yes g Marketing Time minate Value: \$2	Sale/List Price \$220,794 \$310,000 \$250,000 \$247,000 \$262,000 \$329,000 Neighborhood Trend: Avg Age of Home: of Comparable Listings: 75,000 Average	Distance 0.27 Miles 0.29 Miles 0.34 Miles 0.84 Miles 1.2 Miles 0.51 Miles 1.51 Miles 0.51 Miles Under 3 Mos. DOM: 92
• 1 2 3 1 2 3 Ne	Address 324 3rd Street 576 5th St 827 Bissell Ct 712 Ripley Avenue 1902 Bissell 1411 York Street 1135 Chanslor Ave ighborhood Data: Location Type: Suburban Housing Supply: Stable Neighborhood Price Range: \$200,000	City Richmond Richmond Richmond Richmond Richmond Richmond Richmond Crime/ od Pride of Owner to \$350,000 Number of units f	BR 2 3 3 2 3 3 2 3 3 2 3 3 2 2 x x ket T Vanda r ship:	BA 2 1.5 1 2 1.5 1 2 1 2 1 2 1 2 1 2 1 2 1 3 4 1 4	0.07ac 0.1ac 0.05ac 0.11ac 0.13ac 0.11ac 0.07ac Appreciating Low Risk ge lian Price: \$275	7/6/2017 11/30/2016 2/24/2017 4/3/2017 6/28/2017 6/28/2017 Economic Trend: REO Driven? Av	Year Built 1924 1989 1990 1924 1982 1943 1921 Improving Yes g Marketing Time minate Value: \$2	Sale/List Price \$220,794 \$310,000 \$250,000 \$247,000 \$262,000 \$329,000 Neighborhood Trend: Avg Age of Home: of Comparable Listings: 75,000 Average	Distance 0.27 Miles 0.29 Miles 0.34 Miles 0.84 Miles 1.2 Miles 0.51 Miles 1.51 Miles 0.51 Miles Under 3 Mos. DOM: 92
• 1 2 3 1 2 3 8 Ne	Address 324 3rd Street 576 5th St 827 Bissell Ct 712 Ripley Avenue 1902 Bissell 1411 York Street 1135 Chanslor Ave ighborhood Data: Location Type: Suburban Housing Supply: Stable Neighborhood Price Range: \$200,000	City Richmond Richmond Richmond Richmond Richmond Richmond Richmond Crime/ od Pride of Owner to \$350,000 Number of units f	BR 2 3 3 2 3 3 2 3 3 2 3 3 2 2 x x ket T Vanda r ship:	BA 2 1.5 1 2 1.5 1 2 1 2 1 2 1 2 1 2 1 2 1 3 4 1 4	0.07ac 0.1ac 0.05ac 0.11ac 0.13ac 0.11ac 0.07ac Appreciating Low Risk ge lian Price: \$275	7/6/2017 11/30/2016 2/24/2017 4/3/2017 6/28/2017 6/28/2017 Economic Trend: REO Driven? Av	Year Built 1924 1989 1990 1924 1982 1943 1921 Improving Yes g Marketing Time minate Value: \$2	Sale/List Price \$220,794 \$310,000 \$250,000 \$247,000 \$262,000 \$329,000 Neighborhood Trend: Avg Age of Home: of Comparable Listings: 75,000 Average	Distance 0.27 Miles 0.29 Miles 0.34 Miles 0.84 Miles 1.2 Miles 0.51 Miles 1.51 Miles 0.51 Miles Under 3 Mos. DOM: 92
 1 2 3 1 2 3 Ne 	Address 324 3rd Street 576 5th St 827 Bissell Ct 712 Ripley Avenue 1902 Bissell 1411 York Street 1135 Chanslor Ave ighborhood Data: Location Type: Suburban Housing Supply: Stable Neighborhood Price Range: \$200,000	City Richmond Na Crime/ od Pride of Owner to \$350,000 Number of units f hat will detract fro	BR 2 3 3 2 3 3 2 3 3 2 3 3 2 3 7 2 5 7 8 7 8 7 8 7 8 7 8 7 8 7 8 7 8 7 8 7	BA 2 1.5 1 2 1.5 1 2 1 1 2 1 1 2 Average Med t: subject	0.07ac 0.1ac 0.05ac 0.11ac 0.13ac 0.11ac 0.07ac Appreciating Low Risk ge lian Price: \$275 ct:	7/6/2017 11/30/2016 2/24/2017 4/3/2017 6/28/2017 6/28/2017 Economic Trend: REO Driven? Av	Year Built 1924 1989 1990 1924 1982 1943 1921 Improving Yes g Marketing Time minate Value: \$2	Sale/List Price \$220,794 \$310,000 \$250,000 \$247,000 \$262,000 \$329,000 Neighborhood Trend: Avg Age of Home: of Comparable Listings: 75,000 Average	Distance 0.27 Miles 0.29 Miles 0.34 Miles 0.84 Miles 1.2 Miles 0.51 Miles 1.51 Miles 0.51 Miles Under 3 Mos. DOM: 92
 1 2 3 1 2 3 Ne Ne Ne Ma Ma Ma 	Address 324 3rd Street 576 5th St 827 Bissell Ct 712 Ripley Avenue 1902 Bissell 1411 York Street 1135 Chanslor Ave ighborhood Data: Location Type: Suburban Housing Supply: Stable Neighborhood Price Range: \$200,000 Price Range: \$200,000 International Stable Stab	City Richmond Number of Owner to \$350,000 Number of units f hat will detract fro with fewer REO ar	BR 2 3 3 2 3 3 2 3 3 2 3 3 2 3 7 7 7 7 7 7	BA 2 1.5 1 2 1.5 1 2 1 1 2 1 1 2 Average Med t: subject	0.07ac 0.1ac 0.05ac 0.11ac 0.13ac 0.11ac 0.07ac Appreciating Low Risk ge lian Price: \$275 t: transactions.	7/6/2017 11/30/2016 2/24/2017 4/3/2017 6/28/2017 6/28/2017 Economic Trend: REO Driven? Av	Year Built 1924 1989 1990 1924 1982 1943 1921 Improving Yes g Marketing Time minate Value: \$2 Num	Sale/List Price \$220,794 \$310,000 \$250,000 \$247,000 \$262,000 \$329,000 Neighborhood Trend: Avg Age of Home: of Comparable Listings: 75,000 Average	Distance 0.27 Miles 0.29 Miles 0.34 Miles 0.84 Miles 1.2 Miles 0.51 Miles 1.51 Miles 0.51 Miles Under 3 Mos. DOM: 92
 1 2 3 1 2 3 Ne Ne Nc Ne Ma Mc Wi 	Address 324 3rd Street 576 5th St 827 Bissell Ct 712 Ripley Avenue 1902 Bissell 1411 York Street 1135 Chanslor Ave ighborhood Data: Location Type: Suburban Housing Supply: Stable Neighborhood Price Range: \$200,000 gative Neighborhood Factors those Noted ighborhood Comments: arket value steadily increases w	City Richmond Number of Owner to \$350,000 Number of units f hat will detract fro with fewer REO ar	BR 2 3 3 2 3 3 2 3 3 2 3 3 2 3 7 7 7 7 7 7	BA 2 1.5 1 2 1.5 1 2 1 1 2 1 1 2 Average Med t: subject	0.07ac 0.1ac 0.05ac 0.11ac 0.13ac 0.11ac 0.07ac Appreciating Low Risk ge lian Price: \$275 t: transactions.	7/6/2017 11/30/2016 2/24/2017 4/3/2017 6/28/2017 6/28/2017 Economic Trend: REO Driven? Av. ,000 Predor	Year Built 1924 1989 1990 1924 1982 1943 1921 Improving Yes g Marketing Time minate Value: \$2 Num	Sale/List Price \$220,794 \$310,000 \$250,000 \$247,000 \$262,000 \$329,000 Neighborhood Trend: Avg Age of Home: of Comparable Listings: 75,000 Average	Distance O.27 Miles O.29 Miles O.34 Miles O.84 Miles I.2 Miles O.51 Miles Improving 59 Under 3 Mos. DOM: 92

Comparables:

	MUST SEE! This Single family home is now on the market. This Property Situated At 5th St, Is Located In The city Of Richmond. This Property Was Built In 1989, Offering 3 Bed, 2 Bath, With 1152 Square Feet.
	Home is conveniently located within 2-3 blocks of Bart, Kaiser and shopping centers. Say goodbye to long commute to the City. New Elementary and New High School at walking distance.
	Great opportunity to own your own home. Nice corner lot home. Two bedrooms, One bath, Gas range/oven, Laundry, Double Pane Windows, Deck, Large lot. Great location, close to transportation, BART and Kaiser Hospital.
List 1 Comments	A fixer on a good sized fenced corner lot. Most of the interior work appears to be kitchen and bathrooms. Located a few short blocks to the Richmond Bart Station.
List 2 Comments	3 bed room 1 bath. Close to churches, shopping, school, park and easy access to freeway 80.
	Adorable and well maintained home. Welcoming entry and warm colors throughout. The open floor plan encompasses 2 spacious bedrooms. Perfect for anyone. Great commute location and close to school and shopping.
Comment	ts:

Service Provider Comments:

Sold1 sale price is correct (see attached MLS). Close to churches, shopping, school, park and easy access to freeway 80. Potential buyers are first-time buyers. Offering some sales incentive can help improve the marketing effort. There's a shortage of comparables with similar living space within immediate area so expansion of sold date, search distance, value variance, age, and/or lot size is necessary.

Vendor Comments:

Service Provider Signature Service Provider Company

/s/ Sirima Chantalakwong

Insync Realty Inc

BPO Effective Date


7/16/2017

Service Provider Lic. Num.

01460948

Repairs Recommended Repairs would bring the subject to: \$260,800 **Internal Repairs** Comment Total Paint \$0 \$0 Walls/Ceiling Carpet/Floors \$0 Cabinets/Countertops \$0 Plumbing \$0 Electrical \$0 Heating/AC \$0 \$0 Appliances Doors/Trim \$0 Cleaning \$0 \$0 Other Internal Repair Total:

External Repairs	Comment	Total
Roof		\$0
Siding/Trim		\$0
Structural		\$0
Windows/Doors		\$0
Paint		\$0
Foundation		\$0
Garage		\$0
Landscaping		\$0
Fence		\$0
Other	remove boards	\$500
	External Repair Total:	\$500
	Repair Total:	\$500



Subject Front


324 3rd Street Richmond, CA 94801





Address

Side





Side

Street

Street



Damage Photo

View across street



Comparable Sale #1

576 5th St Richmond, CA 94801 Sale Date: 7/6/2017 Sale Price: \$220,794


Comparable Sale #2

827 Bissell Ct Richmond, CA 94801 Sale Date: 11/30/2016 Sale Price: \$310,000



Comparable Sale #3

712 Ripley Avenue Richmond, CA 94801 Sale Date: 2/24/2017 Sale Price: \$250,000



Comparable Listing #1

1902 Bissell Richmond, CA 94801 Current List: \$247,000



Comparable Listing #2

1411 York Street Richmond, CA 94801 Current List: \$262,000



Comparable Listing #3

1135 Chanslor Ave Richmond, CA 94801 Current List: \$329,000 Neither Assurant Valuations nor any of its affiliates, members, managers or contractors makes any representation or warranty as to the accuracy or completeness of the information contained in this broker price opinion. You should use good faith efforts in determining that the content of all information to be provided to or obtained by you is accurate. This analysis has been performed by a licensed real estate professional and is intended for the benefit of the addressee only. The Brokers Price Opinion is not to be construed as an appraisal and may not be used as such for any purpose. The purpose of this BPO is to provide an estimate of the probable sales price of the property, utilizing the sales comparison approach methodology and will not be used for loan origination. This opinion may not be used by any party as the primary basis to determine the value of a parcel of real property for a mortgage loan origination, including first and second mortgages, refinances or equity lines of credit. Notwithstanding any preprinted language to the contrary, this opinion is not an appraisal of the market value of the property. If an appraisal is desired, the services of a licensed appraiser must be obtained.